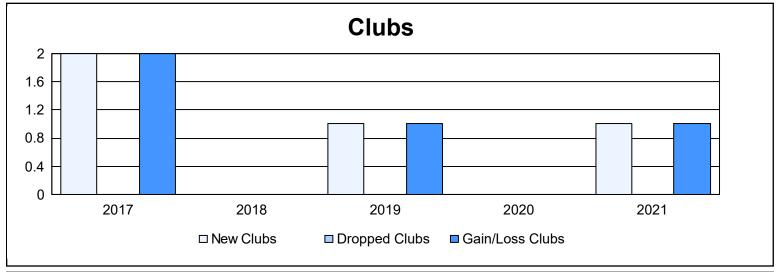
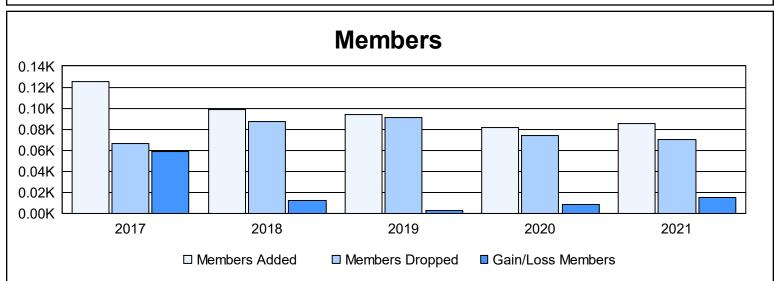
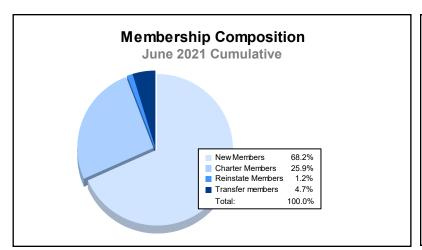
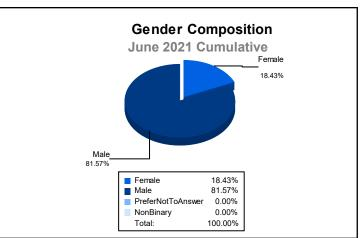
District 111SN As of June 2021 Cumulative

Year	New Clubs	Dropped Clubs	Gain/ Loss Clubs	New Members	Charter Members	Reinstate Members	Transfer Members	Total Member Added	Total Members Dropped	Gain/ Loss Members
2016-2017	2	0	2	64	55	1	5	125	66	59
2017-2018	0	0	0	87	3	0	9	99	87	12
2018-2019	1	0	1	71	22	1	0	94	91	3
2019-2020	0	0	0	71	0	0	11	82	74	8
2020-2021	1	0	1	58	22	1	4	85	70	15
Average	1	0	1	70	20	1	6	97	78	19









MBR0065 Page 2 of 2 11/15/2021 2:32:45AM